

How Real-Time Biosurveillance Can Help Clinical Practice

Andrew M. Fine, MD, MPH Dec 14, 2012 Grand Rounds Health Sciences Informatics Johns Hopkins University Baltimore, MD





Disclosures

Andrew Fine, MD, MPH has no financial

relationship with any commercial interest.






Objectives

- 1. Understand the value of biosurveillance as a predictor of communicable disease
- 2. Describe the incorporation of biosurveillance into a clinical prediction model for strep throat at the point of care
- 3. Describe the incorporation of biosurveillance data into a prediction model for strep throat for use by patients prior to a clinical encounter



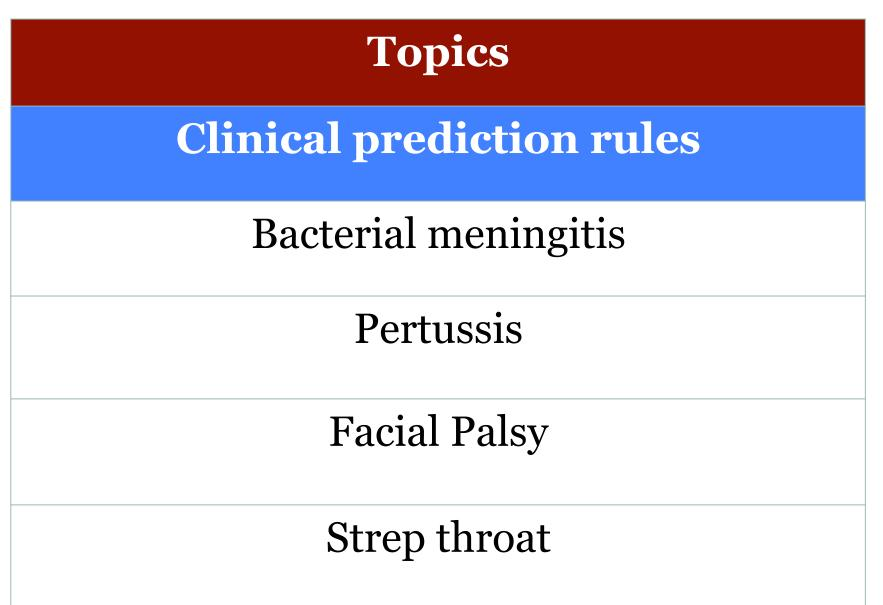
Children's Hospital Boston Emergency Medicine and Informatics Program















Clinical Prediction

- Outcome not known at presentation
- Physicians have difficulty estimating risks
- Tendency to over-estimate likelihood of rare events
 - > Adults undergoing head computed tomography (CT) scans
 - > MD pretest probability of significant CT findings: 33%
 - > Actual incidence of significant CT findings: 5%





Clinical Prediction Rules

- Combine history, physical exam, and laboratory data to estimate probability of an outcome
- Can also suggest next course of management
- Designed to assist NOT replace decision-making





Whooping Cough Epidemic in New York Number of Deaths from the Disease Have Almost Doubled— Board of Health Figures Show Its Ravages—Dangerous to Grown Up People as Well as Infants—In the Suburbs.

, the grasp of whooping cough, that dread disease of children. Doctors at the Health Board say it amounts almost to an epidemic-an epidemic which might be prevented if people would but take the proper precaution. They say that many of the children now suffering from the disease and some of those who have died might not have been sick were it not for the prevalent but nevertheless unreasonable idea which prevails that a child must have the disease some time, and hence might as well be exposed to the contagion first as last. Never was there such a dangerous doctrine, say the Health Board men; that the less a child is exposed to any disease the better for the child.

EW YORK and its suburbs are in the grasp of whooping cough, that dread disease of children. Doctors the Health Board say it amounts alby eliminating the microbe of whooping cough and suggesting means for its cure. For at the present time the cause of the disease is not known, nor is there any specific remedy. The Health Board has conducted research work to the end of finding out the origin of the disease, and so also have students at some of the big medical schools, but without result.

> Not knowing what they are fighting, it is difficult for the physicians to outline a definite course of treatment. In addition they are hampered by the oldfashioned notion of the necessity for every child having the disease, which is often, furthered by the action of mothers who deliberately expose their children to its virulence. Dr. Walter Bensel of the Health Board denounced this

New York Times, July 13, 1902

down under it. Sleep is apt to be lost and the restlessness that takes its place adds to the debilitating effect. Then the child is apt to lose one or more of its daily meals, which still further completes the prostration. So that when the child is attacked by bronchitis or the bronchial-pneumonia that often follows whooping cough, the poor little sufferer is in no physical condition to withstand it, and so succumbs.

PROPER TREATMENT.

"As to treating the disease, there is almost nothing that can be done. Some physicians recommend and administer a sedative to relieve the violence of the paroxysm, but the sedative, on the other hand, is apt to destroy the appetite, and therefore increase the general weak-





Case: 7 m.o. presents to the ED with 2 days of cough, low-grade fever.





Case: 7 m.o. presents to the ED with 2 days of cough, low-grade fever.

1) <u>Standard</u>: Diagnosed with upper respiratory infection; dc'd home.



Case: 7 m.o. presents to the ED with 2 days of cough, low-grade fever.

- 1) <u>Standard</u>: Diagnosed with upper respiratory infection; dc'd home.
- 2) <u>Bias</u>: The clinician heard about some recent pertussis cases so he enters symptoms into an on-line calculator and estimates the child's pertussis risk at 4%.



Case: 7 m.o. presents to the ED with 2 days of cough, low-grade fever.

- 1) <u>Standard</u>: Diagnosed with upper respiratory infection; dc'd home.
- 2) <u>Bias</u>: The clinician heard about some recent pertussis cases so he enters symptoms into an on-line calculator and estimates the child's pertussis risk at 4%.
- 3) <u>Epidemiologic Context</u>: The clinician enters the symptoms into an online calculator, which automatically incorporates real-time biosurveillance data quantifying the recent local pertussis incidence; estimates the child's pertussis risk at 24%.





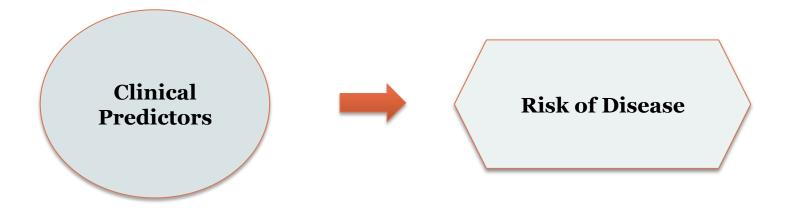
Epidemiology Adds Important Context

- Risk of disease depends on exposure to others who are infected
- Risk of exposure depends on local disease incidence
- Can the integration of real-time epidemiology improve the accuracy of clinical prediction rules?





Standard Approach

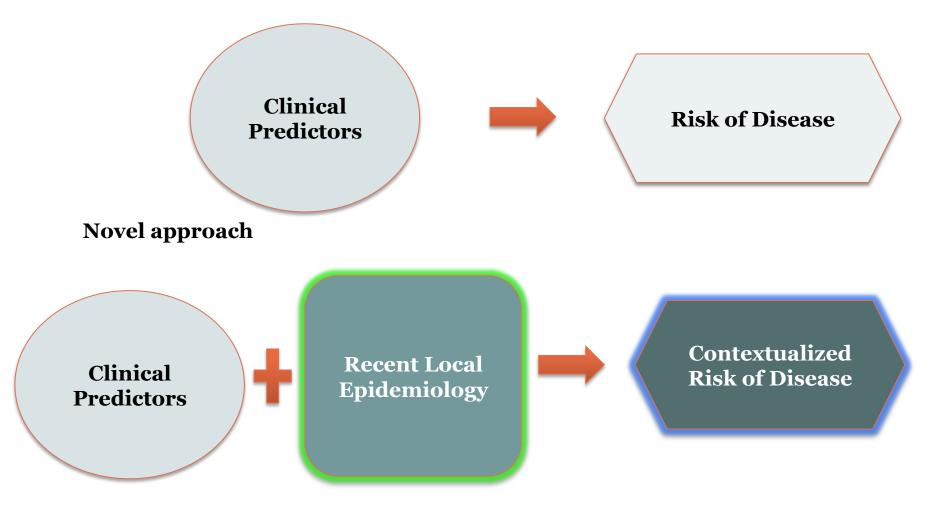






Novel Approach

Standard Approach







Epidemiologic Context: Examples

Disease	Approach
Meningitis	Internal hospital data
Pertussis	Statewide public health data
Facial palsy	CDC county-level incidence data
Pharyngitis	National retail health data





Epidemiologic Context: Examples

Disease	Approach
Meningitis	Internal hospital data
Pertussis	Statewide public health data
Facial palsy	CDC county-level incidence data
Pharyngitis	National retail health data





Clinical Case

4 yo M presents w/ 3 days of headache, photophobia

- Exam: Stiff neck
- Labs:
 - > Peripheral ANC 8,000 cells/mm³
 - > Lumbar puncture (LP)
 - Cerebrospinal (CSF) WBC 1,000 cells/mm³ [40% polymorphonuclear (PMN) and 50% mononuclear cells]
 - ✤ CSF protein 65 mg/dL and CSF glucose 45 mg/dL
 - ✤ CSF Gram Stain negative
- What would you do?





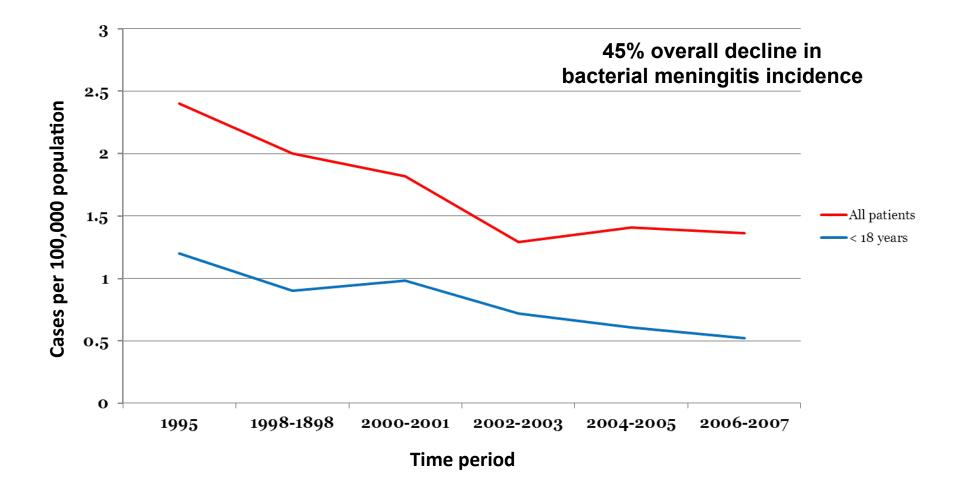
Meningitis

- Most children with CSF pleocytosis have aseptic, not bacterial, meningitis
 - > Bacterial meningitis \rightarrow parenteral antibiotics
 - > Aseptic meningitis \rightarrow supportive care
- Challenge to promptly identify those children with bacterial meningitis without over treating those with aseptic meningitis





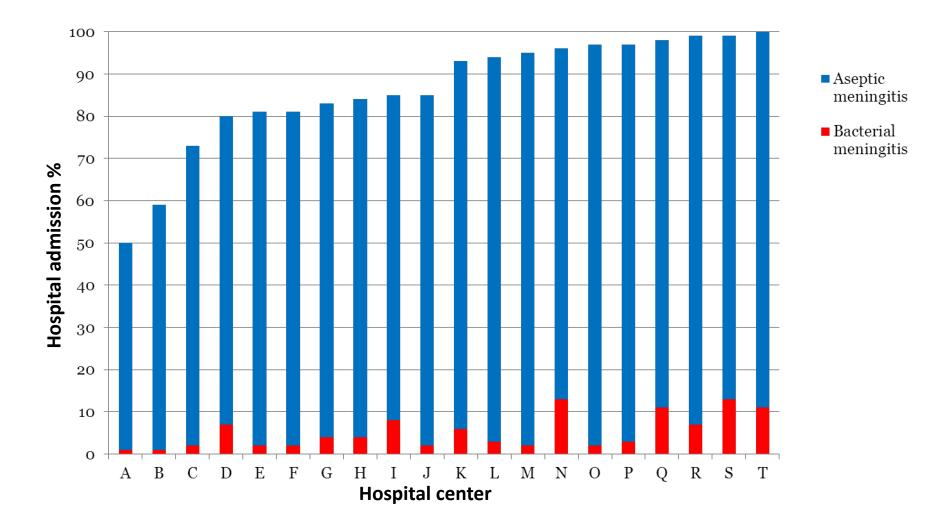
Bacterial Meningitis Incidence







Hospital Admission Rates







The Bacterial Meningitis Score

- 1. Positive CSF Gram stain
- 2. CSF ANC \geq 1000 cells/mm³
- 3. CSF protein $\geq 80 \text{ mg/dL}$
- 4. Peripheral ANC \geq 10,000 cells/mm³
- 5. History of seizure at or prior to presentation

No predictors \rightarrow very low-risk One or more predictors \rightarrow not low-risk

Nigrovic et al, JAMA, 2007.





Proof of Concept: Meningitis

- Bacterial meningitis score based on clinical factors and test results
- Add "epidemiologic context" for each patient
- Factor in *#* of recent aseptic meningitis cases at Children's Hospital Boston Emergency Department
- Measure the effect on model performance





Meningitis with Epidemiologic Context

Metric	Bacterial Meningitis Score	Epidemiologic Context Model
Sensitivity	98	98
Specificity	72	81

- Identified 47 additional of aseptic meningitis
- Missed no additional bacterial meningitis cases
- Local data source to incorporate context





Meningitis Take Home Point

- Proof of concept
- Integrating epidemiology adjusts the rule and improves its performance
- Explore other diseases where context would matter





Epidemiologic Context Approach

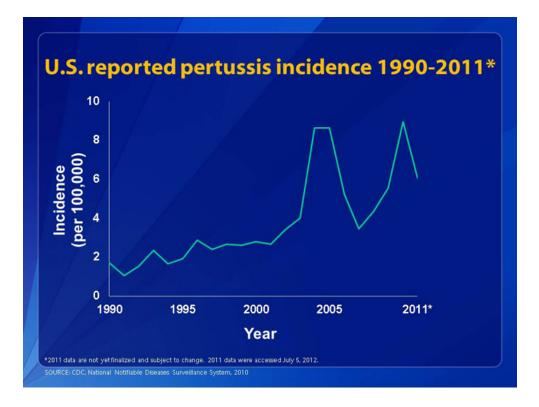
Disease	Approach
Meningitis	Internal hospital data
Pertussis	Statewide public health data
Facial palsy	CDC county-level incidence data
Pharyngitis	National retail health data





Bordetella Pertussis

- Incidence
- Impact
- Difficult to diagnose early
- Delayed test results
- Outbreaks have temporal and geographic variability



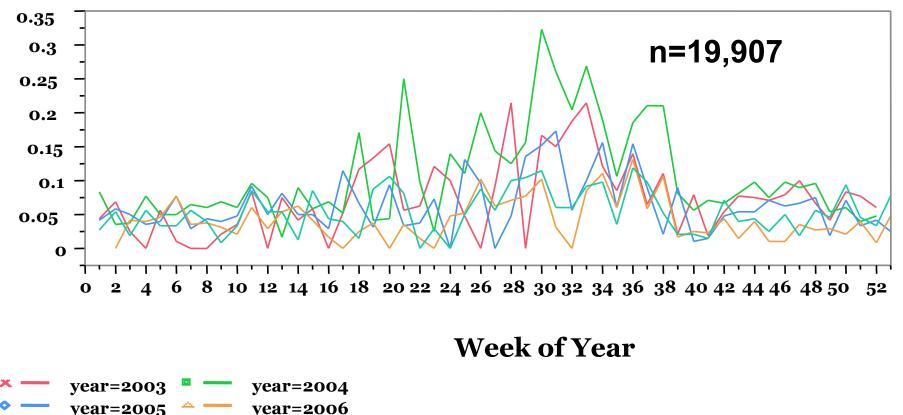
Centers for Disease Control and Prevention



Pertussis Weekly Proportion Positive, 2003-07



year=2007





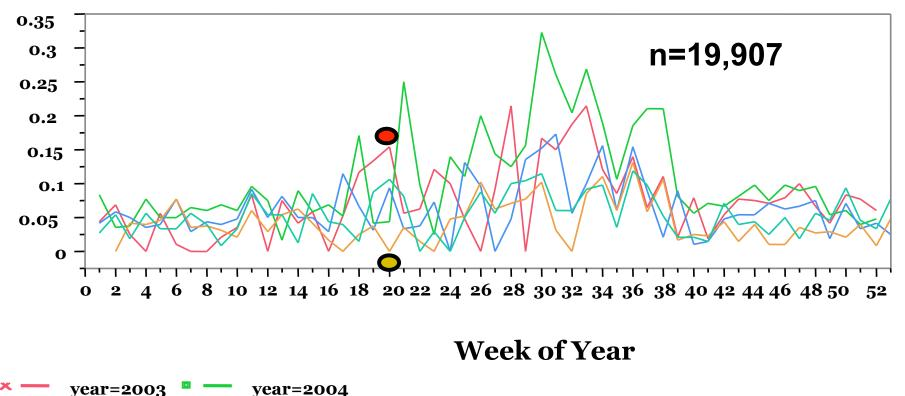
Pertussis Weekly Proportion Positive, 2003-07

Proportion Positive in Massachusetts

year=2005

year=2007

year=2006







Prediction Models for Pertussis in Infants

"Clinical model"

Predictor	AOR (95% CI)	P value
Cyanosis	6 (3-13)	<0.0001
Cough >= 1 week	3 (1-7)	0.004
Absence of fever	7 (1 - 118)	0.02



"Clinical modal"

"Contoutual modal"

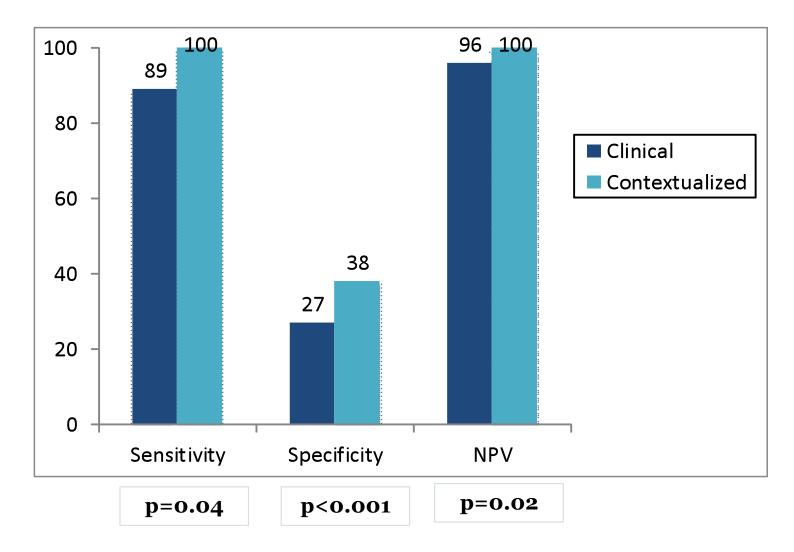


Prediction Models for Pertussis in Infants

	ncai mo	uei	Conte	extual m	ouer
Predictor	AOR (95% CI)	P value	Predictor	AOR (95% CI)	P value
Cyanosis	6 (3-13)	<0.0001	Cyanosis	7 (3 - 16)	<0.000
Cough >= 1 week	3 (1 - 7)	0.004	Recent weekly incidence	6 (2 - 13)	0.0001
Absence of fever	7 (1 - 118)	0.02	Cough > = 1 week	3 (2 - 8)	0.005



State-level Pertussis Data Improves Model







Pertussis Take Home Points

- Statewide public health data source
- Information about patients of all ages applied to predict pertussis in infants
- Real-time biosurveillance could improve management of a difficult to diagnose vaccine preventable disease





Epidemiologic Context Approach

Disease	Approach
Meningitis	Internal hospital data
Pertussis	Statewide public health data
Facial palsy	CDC county-level incidence data
Pharyngitis	National retail health data





Location Location Location...

- Facial palsy presents diagnostic challenge
- Differentiate early disseminated Lyme from other etiologies
- Delayed test results

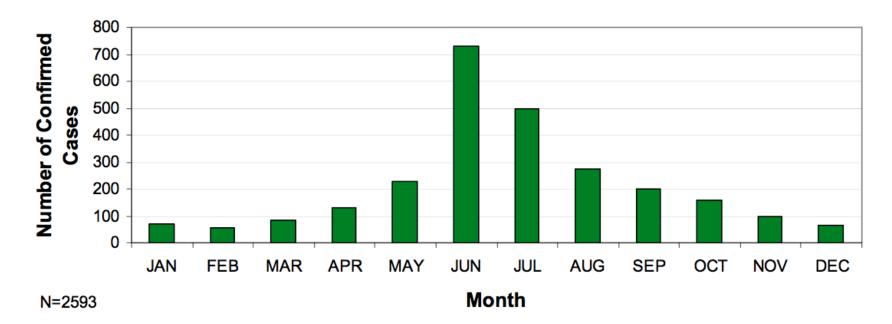






Seasonal Variation

Number of Confirmed Lyme Disease Cases Reported in Massachusetts, by Month of Onset, 2010





Geographic Variation of Lyme Disease

Reported Cases of Lyme Disease -- United States, 2007







Lyme Incidence by County, 2001-05







Logistic Regression: "Clinical" model

Predictor	AOR (95% CI)	P value
Headache	4 (2-8)	<0.0001
Fever	3 (2-7)	0.0017





Logistic Regression: "Epidemiologic" model

Predictor	AOR (95% CI)	P value
Lyme season	25 (9-107)	<0.0001
3 year incidence in home county	20 (7-68)	<0.0001





Logistic Regression: "Contextualized" model

Predictor	AOR (95% CI)	P value
Lyme season	25 (8-113)	<0.0001
3 year incidence in home county	18 (7-69)	<0.0001
Fever	4 (2-11)	0.007
Headache	3 (1-6)	0.009



Epidemiologic Conditions Help Identify Lyme

264 Facial palsy patients 36% Lyme positive Both High-Risk Season AND Location 134 patients (65%) Lyme positive

Either High-Risk Season OR Location 84 patients (8%) Lyme positive

Neither High-Risk Season nor Location 46 patients (0%) Lyme positive





Symptoms Help Further Identify Lyme

22 with Fever and headache present 100% Lyme positive

Both High-Risk Season AND Location

134 patients (65%) Lyme pos 43 with Fever or headache present 70% Lyme positive

69 Neither Fever nor headache present 51% Lyme positive





Facial Palsy Take Home Points

- Timing and location are important predictors of etiology of facial palsy
- Especially when combined with clinical predictors





Epidemiologic Context Approach

Disease	Approach
Meningitis	Internal hospital data
Pertussis	Statewide public health data
Facial palsy	CDC county-level incidence data
Pharyngitis	National retail health data





Group A Streptococcal Pharyngitis

- Most common cause of bacterial pharyngitis
- Importance of timely antibiotics

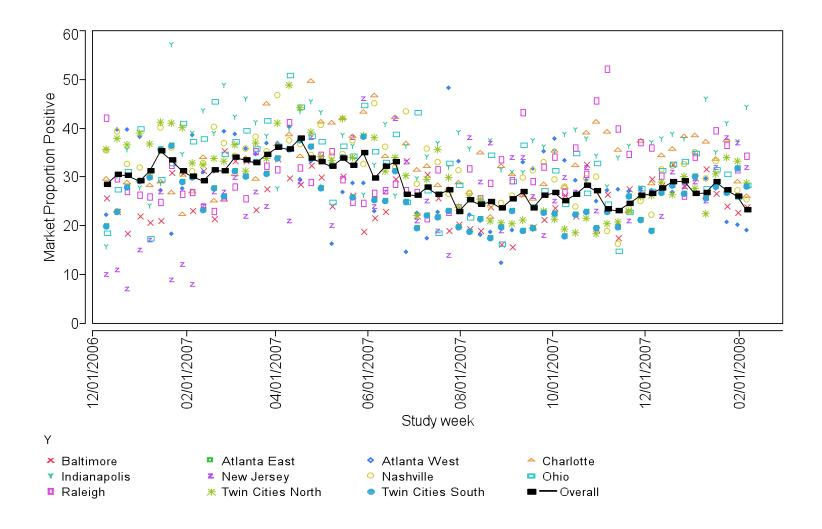


- Subtle diagnostic changes improve public health
 - > Increase case detection
 - > Reduce unnecessary antibiotics (mostly viral)





Strep Variation by Time and Location







Centor Score

- ♦ Fever
- \diamond Absence of cough
- ♦ Tonsillar exudates
- Swollen, tender
 anterior cervical lymph
 nodes

Centor Score	Strep positive (%) n=286
0	3
1	7
2	15
3	32
4	56





GAS Probability and Management (Adults*)

Centor score	CDC Guideline
0	Do not test, Do not treat
1	Do not test, Do not treat
2	Treat if rapid test positive
3	Option 1: Treat if rapid test positive Option 2: Treat empirically
4	Treat empirically





Integrate Recent Local Strep Data into Score



Retail clinics (500, 25 states)

- Geographic variation
- Real-time data entry into template forms
- Clinical algorithms followed closely by NPs and PAs
- Minimal free text
- >238,656 patients tested for strep ~ 1 year
- Able to calculate Centor
- Test All





Methods (1)

- Subjects patients who presented to retail clinic with sore throat and were tested for strep, 9/06-2/08
- Analysis restricted to 9 locations with >7000 visits for pharyngitis
- 132,821 visits in 6 states (GA, IN, MD, MN, NC, TN)
 Excluded secondary visits, patients on abx in previous month
- 110,208 age >=3 years





Methods (2)

• Derivation/Validation set -2/3, 1/3 random split

• Data elements

- > Age
- Visit Date
- Clinic location
- Clinical signs and symptoms
- > Pharyngitis test results
- Composite variable (to reflect local incidence)



Recent Local Proportion Positive (RLPP)

- Moving window measures proportion of patients testing positive prior to each date in each location
- For a patient presenting in Baltimore on Dec 15

14 day RLPP (Baltimore, Dec 15) =

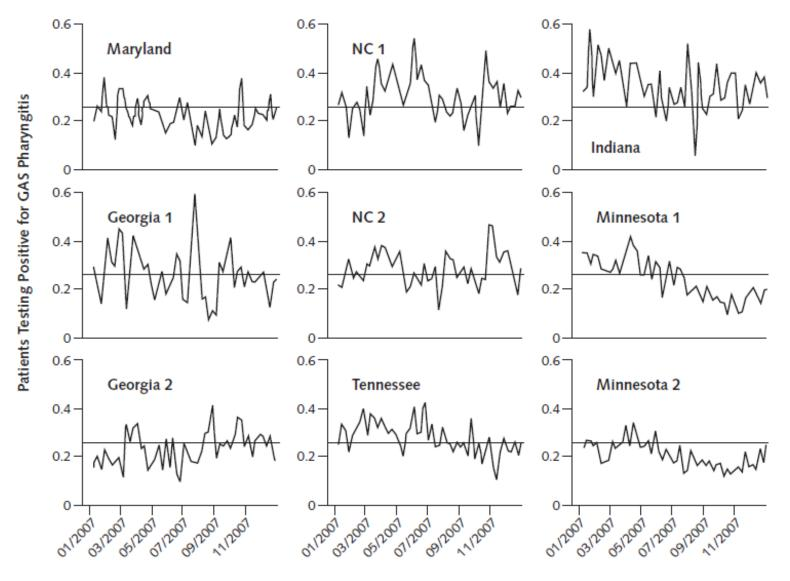
of patients tested strep positive in Baltimore Dec 1-14
total # tested for strep in Baltimore Dec 1-14



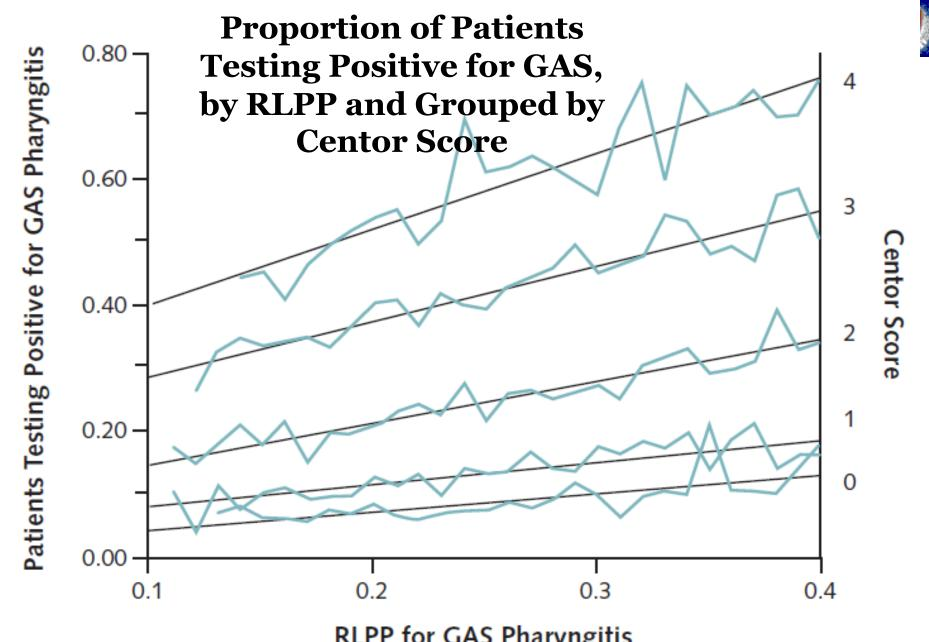
Children's Hospital Boston Emergency Medicine and Informatics Program



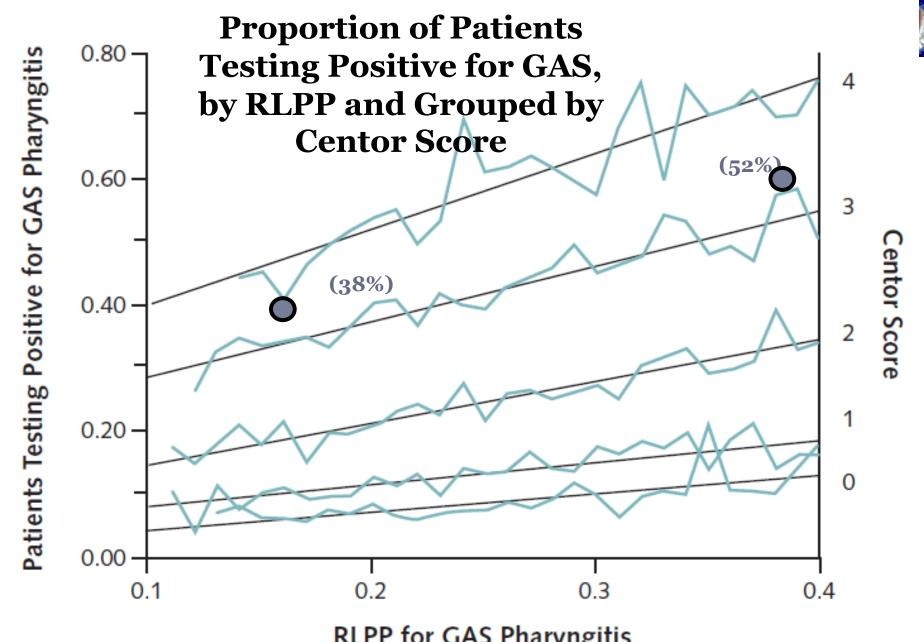




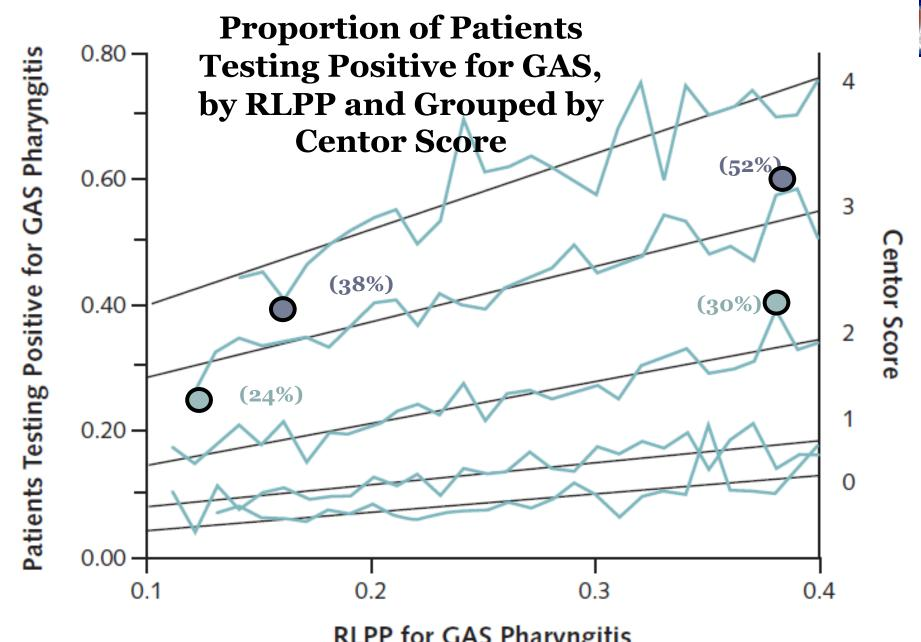
Week of Year



RLPP for GAS Pharyngitis



RLPP for GAS Pharyngitis



RLPP for GAS Pharyngitis





Pharyngitis Case

- 19 yo M with pharyngitis with:
 - > cough (0)
 - fever (1)
 - no exudate (o)
 - no cervical adenopathy (0)
- Centor score =1 (CDC/ACP no test, no treat)
- RLPP = 0.38 (elevated), so add 1 point to score
- Adjusted score =2 (CDC/ACP test, treat if positive)





Modified Centor Criteria	
Probability of group A streptococcus in pati	ents aged 3 - 69
Fever history	🔘 no 🛛 🧿 yes
Absence of cough	💿 no 🔾 yes
Swollen, tender anterior cervical nodes	🔿 no 🛛 🧿 yes
Tonsillar swelling or exudate	💿 no 🔿 yes
Age	 ● 45 - 69 yrs. ● 15 - 44 yrs. ● 3 - 14 yrs.
Recent local proportion positive	11.6 %
	Risk of Strep
Centor score	14 %
Modified Centor score	4-6 %
RLPP adjusted	16.4 %
Cancel	ОК





Barriers for Clinicians → Home Score

• Could we bring the model to the patient?





GAS probability and Management

Centor score	ACP/CDC Guideline
0	Do not test, Do not treat
1	Do not test, Do not treat
2	Treat if rapid test positive
3	Option 1: Treat if rapid test positive Option 2: Treat empirically
4	Troot omninically
4	Treat empirically





GAS probability and Management

Centor score	ACP/CDC Guideline
0	Do not test, Do not treat
1	Do not test, Do not treat

Can we identify low-risk patients and reduce

emergency and outpatient visits that do not require

antibiotics?





Pharyngitis Scores

	Centor	McIsaac	Clinical Biosurveillance Score	
Fever	 Image: A set of the set of the	 Image: A set of the set of the	✓	
Absence of cough	 Image: A start of the start of	 Image: A set of the set of the	✓	
Age		 Image: A set of the set of the		
Ant Cervical adenopathy	~	~	~	
Exudate	~	~	\checkmark	
Biosurveillance			✓	





Pharyngitis Scores

	Centor	McIsaac	Clinical Biosurveillance Score	Home score
Fever	✓	✓	v	
Absence of cough	\checkmark	✓	\checkmark	
Age		✓		
Anterior Cervical LAD	\checkmark	✓		
Exudate	~	✓	✓	
Biosurveillance			 ✓ 	

Can history and biosurveillance, without physical exam, predict strep throat?





Objective

- To derive and validate a <u>home score</u>, assignable by
 - the patient, to guide whether a visit is necessary for
 - evaluation of pharyngitis



Dependent and Independent Variables

- Dependent variable
 - Strep test result
- Independent variables
 - Demographic, historical, epidemiologic variables
 - > NOT Physical exam
 - 16 home score candidate predictors considered

- age, gender
- absence of cough
- "hurts to swallow"
- history of fever
- exposure to strep throat
- stomach ache
- difficulty sleeping
- ear pain, post nasal discharge
- hoarseness, headache
- nausea, vomiting
- lack of rhinorrhea
- RLPP





Calculation of Home score

- Logistic regression results used to estimate probability (0-100) of strep throat: HOME SCORE
- For each home score (0-100), we calculated the percent of patients who actually tested strep positive
- Compared the home score to percent positive
- Repeated with validation set



Hypothetical Cohorts of 1000 patients

- Chose a range of low-risk thresholds (10, 15, 20) at which patient would not need testing
- At these defined low-risk thresholds, we calculated:
- 1. Number of visits saved
- 2. Additional cases missed vs. standard approach
- 3. Number visits saved per missed case





Extrapolated National Impact

- Extrapolated to 12 million annual pharyngitis visits
- Assumed 80-90% sensitivity and 95% specificity
- Calculated potential savings based on CMS costs: strep test (\$17); walk-in visit (\$56-114)

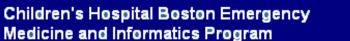




Results: Logistic Regression >=15 years (n=48,089)

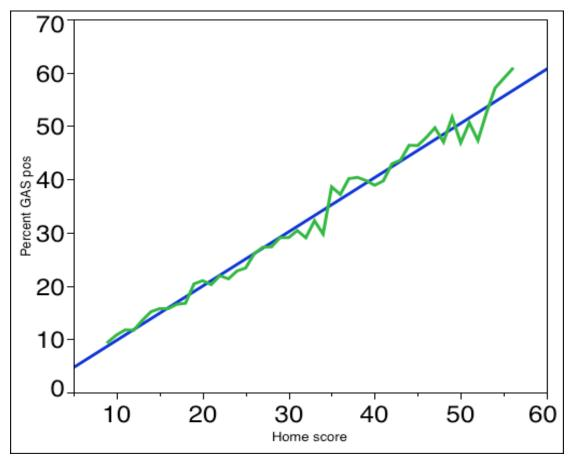
Predictor	Odds ratio	95% CI
Fever	2.43	(2.33-2.54)
Absence of cough	1.71	(1.63-1.80)
RLPP	1.04*	(1.04-1.04)

*1.04 per unit change in RLPP





% Strep Positive by Home Score



Linear fit: Percent GAS pos = -0.40 + 1.02*Home score. RSquare =0.98.





Outcomes when home score identifies "low risk" (n= 48,089)

Home score threshold	Outcomes of patients in derivation set		Outcomes of patients per 1000 patients		National estimates of outcomes		Visits saved per missed case
	Visits saved (correctly classified negative)	Added cases missed vs. Centor	Visits saved (correctly classified negative)	Additional cases missed vs. Centor approach	Visits saved (correctly classified negative)	Additional cases missed vs. Centor	
<=10 (n=1535)	1374	53	29	1.1	230,000	8500	27
<=15 (n=9061)	4947	374	103	7.8	780,000	61,000	13
<=20 (n=21630)	18,157	1963	378	41	2.9 million	320,000	9

\$17-30 M annual cost savings, or \$2000-3500 saved for each case of missed GAS





Outcomes when home score identifies "low risk" (n= 48,089)

Home score threshold	Outcomes of patients in derivation set		Outcomes of patients per 1000 patients		National estimates of outcomes		Visits saved per missed case
	Visits saved (correctly classified negative)	Added cases missed vs. Centor	Visits saved (correctly classified negative)	Additional cases missed vs. Centor approach	Visits saved (correctly classified negative)	Additional cases missed vs. Centor	
<=10 (n=1535)	1374	53	29	1.1	230,000	8500	27
<=15 (n=9061)	4947	374	103	7.8	780,000	61,000	13
<=20 (n=21630)	18,157	1963	378	41	2.9 million	320,000	9





Model Performance to Predict GAS

Model	AUC
Centor	0.70
McIsaac	0.70
Clinical biosurveillance	0.72
Home score	0.65





Pharyngitis Take Home Points

- Epidemiologic context is important for common conditions as well
- Recent incidence can help adjust risk of Strep throat





Conclusions

- *1. Epidemiologic Context* is an important predictor of communicable diseases.
 - Knowledge of recent local disease trends is important in accurately predicting the risk of disease in an individual patient.



Conclusions

- *1. Epidemiologic Context* is an important predictor of communicable diseases.
- 2. Using a biosurveillance approach may improve health outcomes and efficiency of care delivery
 - By prompting clinicians to consider testing for uncommon diseases when the incidence is elevated (pertussis)
 - By encouraging clinicians to withhold interventions for common diseases when the incidence is very low (strep throat)





Conclusions

- *1. Epidemiologic Context* is an important predictor of communicable diseases.
- 2. Using a biosurveillance approach may improve health outcomes and efficiency of care delivery
- 3. Infrastructure exists to foster 3 way communication between patients, providers and public health
 - Like our York colleague, we hope to bring real time data to bear on medical decision making for patients.





Thanks

Mentor: Kenneth Mandl MD MPH

Support: Centers for Disease Control and Prevention (K01); NRSA T-32 Research Training in Pediatric Emergency Medicine (NICHD)

Collaborators: Ben Reis, John Brownstein, Don Goldmann, Victor Nizet, Lise Nigrovic, Karen Olson, CVS Minute Clinics, Amir Kimia, Amy Thompson, Fran Cook, Tracy Laporte, Gillian Haney

Special thanks: Gary Fleisher, Michael Shannon, Rich Bachur